**Product Information - HH** 

**FOOD** 


# "HH" Compact Pressure Transmitter

## Introduction

Ever walk through a beverage facility and see small industrial style pressure transmitters with Tri-Clamps® on skids or vendor supplied equipment? If so, then you have probably seen OEM supplied transmitters failing due to lack of durability or moisture ingression. Anderson-Negele's "HH" compact sanitary pressure transmitter for beverage and dairy is just the right replacement for harsh environments and tight piping clearances on OEM skids. Although designed to be an economical OEM replacement transmitter, the "HH" does not skimp on the traditional Anderson-Negele values of accuracy, long service life and rugged durability. As with the rest of the Anderson-Negele transmitter family the "HH" is sealed from the environment with fully potted electronics and a heavy duty welded stainless enclosure. Conceived from the onset as a sanitary transmitter, yet built to thrive in wet hostile environments, the "HH" is not just a shiny industrial sensor with a Tri-Clamp® welded or screwed on.

The "HH" is also designed for convenience. Beneath the o-ring sealed cover are test points allowing simple meter attachment to verify output without breaking into the loop. Conventional zero and span potentiometer provides intuitive calibration adjustments eliminating the need to study a manual or memorize menu sequences to confirm calibration. Wiring the "HH" to your loop is as simple as plugging a connector into the receptacle. Simple, sanitary, rugged, and waterproof the "HH" extends Anderson-Negele's Sanitary by Design concept into the realm of economical pressure transmitters.

Complete specifications and ordering information are available on the reverse. For additional information please visit us on the web at www.anderson-negele.com, or contact your local authorized Anderson-Negele distributor.



## **Authorizations**



#### Features

- Welded stainless steel enclosure provides the shortest sanitary transmitter available
- Custom calibrations available
- Test points and calibration potentiometer allows intuitive adjustments
- Loop powered with quick disconnect for simple installation
- NEMA 4X and IP66/67 rated to withstand the harshest environments
- · 3-A compliant; third party verified

# **Applications**

- · Sanitary pressure lines
- · Food & Beverage Processing
- · Sanitary filtration
- · Brewery process lines

## **Specifications**

**Excitation:** 10-40 VDC (Absolute), 24 VDC Nominal

regulated or unregulated

Output: 4-20 mA DC, 2 wire with non-interrupting

circuit verification test points

Loop Resistance: 0-700 ohms at 24 VDC

Wiring Connection: 5 pin M12 Quick Disconnect Receptacle Recommended Cable: 18-24 AWG, foil shielded, and PVC coated.

(4-8mm (0.16-0.31") cable sheath OD)

Accuracy: ± 0.5% of full scale Repeatability: ± 0.3% of full scale ± 0.10% of full scale Hysteresis: Linearity: ±0.10% of full scale

Stability: ±0.30% of calibrated range/6 months

-40°C to 65°C (-40°F to 149°F) Storage Temperature:

**Process Temperature** 

Limits:

-1°C to 149°C (30°F to 300°F)

(Horizontal mount recommended over

135°C (275°F))

**Ambient Temperature** 

-18°C to 49°C (0°F to 120°F) Limits:

**Effect of Temperature** 

± 0.1 psig/5.5°C (10°F) typical Change: Over-Range Rating: Minimum of 2 times base range

Response Time: 200 uSec

Wetted Parts: 316L stainless steel

(Ra max. = 25 microinches, 0.6 microns)

Housing Material: 304 stainless steel

Span Adjustment: ± 50% of range, except 15 psi ±10%

Zero Adjustment: 10%

Warranty:

Mounting: Direct connection

Standards: Designed and manufactured to sound

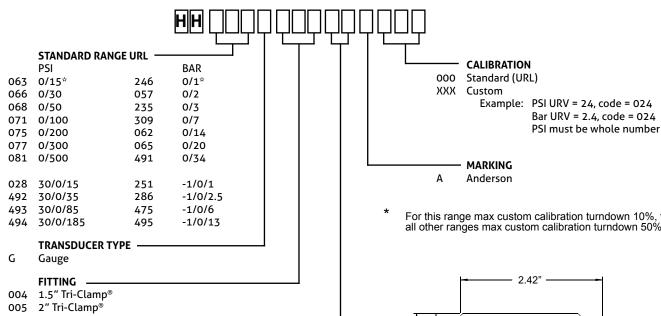
engineering practices in accordance with

Article 3.3 of the PED 97/23/EC

NEMA 4X IP66 & IP69K CSA B51-03 3-A

CE 1 year

## **Order Information**



Αo Quick Disconnect Receptacle(QDR) w/no Cable

QDR & Field Wireable Connector(FWC) w/no Cable Α1

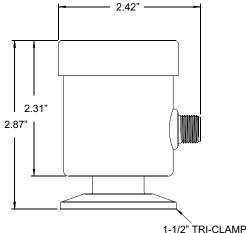
ODR w/25 ft Molded Cordset A2

Α3 QDR w/50 ft Molded Cordset

QDR w/100 ft Molded Cordset **A5** 

ODR & FWC w/200 ft Cable Α9

For this range max custom calibration turndown 10%, for all other ranges max custom calibration turndown 50%



05060 / 2.0 / 2015-03-20 / PW / NA